YALE CAMERA MOUNT PLATE



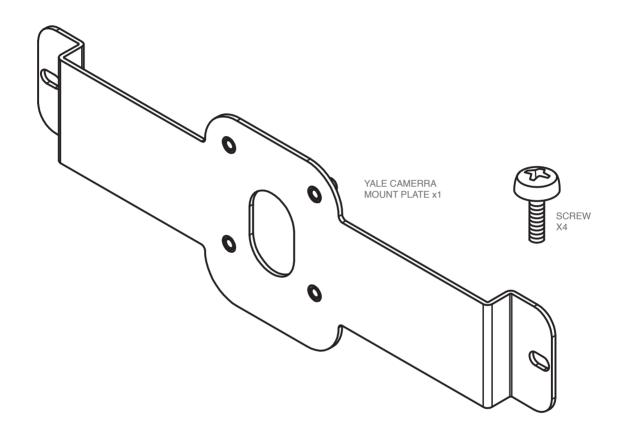
COMPATIBILITY

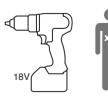
Centurion and Gladiator Bike and Motorcycle Sheds

PLEASE NOTE Asgard do not fit cameras as part of our standard installation service. These are customer fit only products.

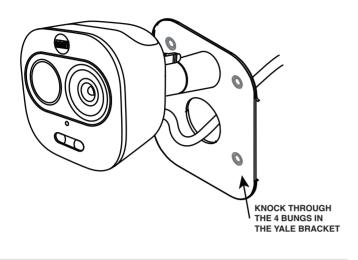
TOOLS REQUIRED

Stanley knife, Philips Screwdrive PZ2

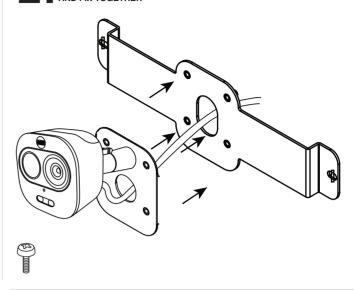




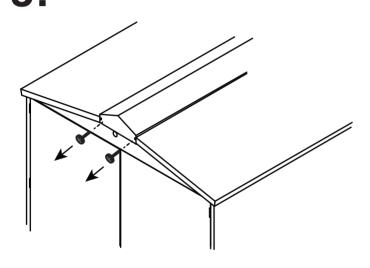
ASSEMBLE THE CAMERA & THREAD THE ELECTRICS THROUGH THE HOLE.



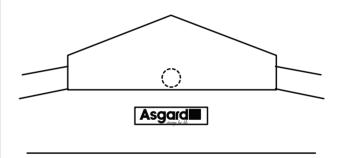
THREAD THE WIRE THROUGH THE ASGARD BRACKET AND FIX TOGETHER



REMOVE THE TWO FASCIA SCREWS

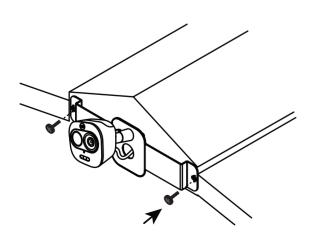


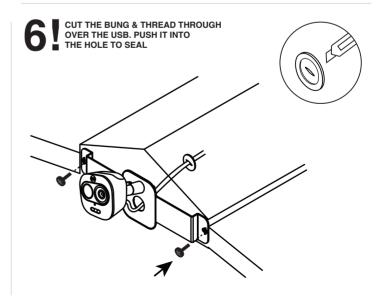
TWIST TO POP OUT THE PRE-CUT HOLE ABOVE THE BADGE



FOR OLDER SHEDS YOU WILL NEED TO DRILL A 25MM HOLE ABOVE THE ASGARD BADGE AS FAR UP AS POSSIBLE & SEAL WITH ANTI-RUST

THREAD THE WIRE THROUGH THE FASCIA HOLE & SCREW IN THE BRACKET





www.asgardsss.co.uk